

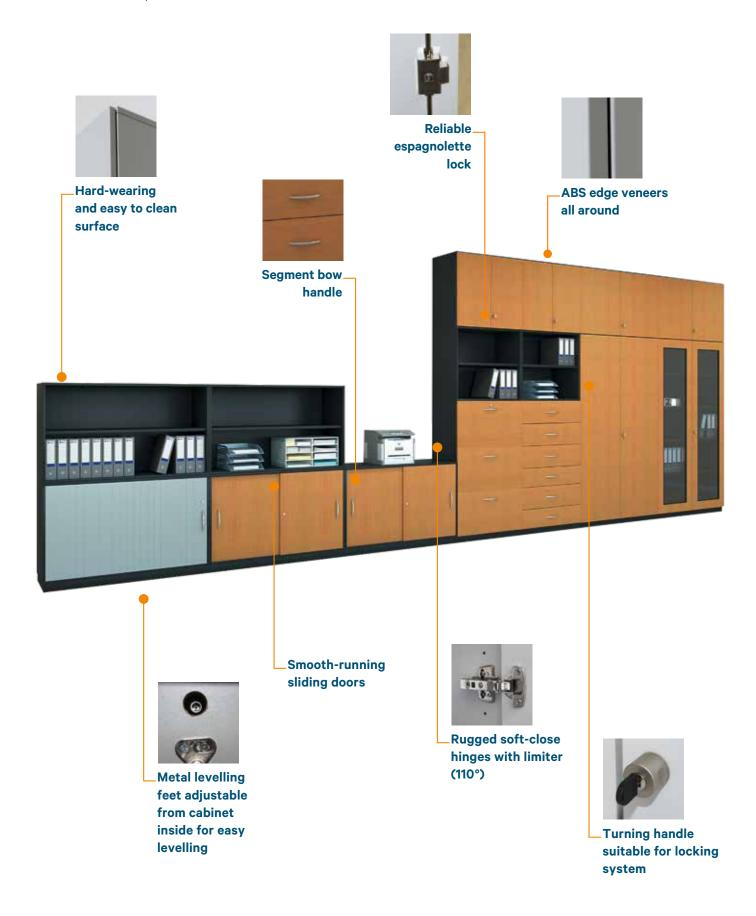
CONTRACT FURNITURE

221 to 234



Knürr Cabinets

Premium in every Detail

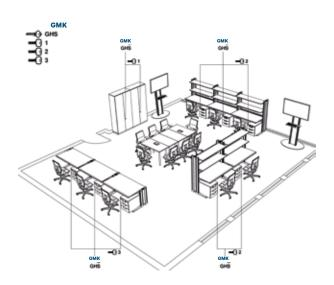


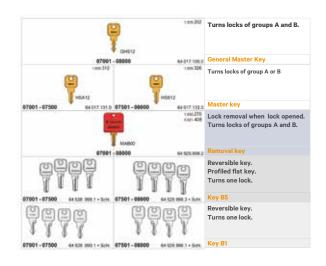


INDIVIDUALLY CONFIGURABLE LOCKING SYSTEM

- General Master Key (GMK) for all locking categories.
- Changeable cylinder system.
- Allows future customization.







- The contoured key profile ensures a high technical copy protection, owing to a testing unit both at lock and cylinder.
- Combines within the locking system.

- Sophisticated system with attractive value-for-money.
- Highest product quality and reliability for long-term use.

Finishes:













Design .1 light grey (On request .7 ESD light grey)

Design .5 beech Individual finishes optional (on request)



*Electrostatic discharge

Knürr Cabinets

Order system – Double door cabinets

Wall-standing cabinet with double doors / Glass door cabinet $2\,\mathrm{FH}$ / $3\,\mathrm{FH}$ / $5\,\mathrm{FH}$

- Completely bonded and doweled corpus made of melamin resin coated chipboards according to EN 14332
- All-around, pre-assembled pedestal with metal levelling feet to compensate surface irregularities
- Slotted, bonded back panel, 13 mm thick, as decorative rear
- Doors with metal strap hinge with softclose-automatic, opening angle 110°
- Espagnolette lock with cremone bolt and alternating cylinder (compatible with locking systems)
- Edges 2 mm ABS, rounded
- Metal shelf (see order chart) RAL 9011 black, adjustable in 32 mm grid, load capacity 75 kg/qm for all compartments
- With glass double doors:
 Optional partial glass door: chipboard door with 4mm safety glass infill

Colour

Final digit of order number .1:

Fully light grey

Final digit of order number .5:

- Body RAL 7021 black grey
- · Beech décor front

Supply schedule

- 1 wall standing cabinet with hinged door With glass door:
- 1 wall standing cabinet with partially glassed door

How supplied

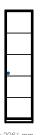
Assembled

Please note


 The doors with the knob are always right hinged (RA) in standard. Left hinged doors (LA) on request.

W	Н	No. of shelves	FH	Туре	Order no. (D 430)	Order no. (D 650)	UP
500	772	1	2	door	00.321.400.x	00.321.600.x	1 unit
800	772	1	2	double door	00.321.401.x	00.321.601.x	1 unit
1000	772	1	2	double door	00.321.402.x	00.321.602.x	1 unit
1200	772	1	2	double door	00.321.403.x	00.321.603.x	1 unit
500	1352	2	3	door	00.321.404.x	00.321.604.x	1 unit
800	1352	2	3	double door	00.321.405.x	00.321.605.x	1 unit
1000	1352	2	3	double door	00.321.406.x	00.321.606.x	1 unit
1200	1352	2	3	double door	00.321.407.x	00.321.607.x	1 unit
500	2064	4	5	door	00.321.408.x	00.321.608.x	1 unit
800	2064	4	5	double door	00.321.409.x	00.321.609.x	1 unit
1000	2064	4	5	double door	00.321.410.x	00.321.610.x	1 unit
1200	2064	4	5	double door	00.321.411.x	00.321.611.x	1 unit
500	772	1	2	glass door	00.321.420.x	00.321.620.x	1 unit
800	772	1	2	glass double door	00.321.421.x	00.321.621.x	1 unit
1000	772	1	2	glass double door	00.321.422.x	00.321.622.x	1 unit
1200	772	1	2	glass double door	00.321.423.x	00.321.623.x	1 unit
500	1352	2	3	glass door	00.321.424.x	00.321.624.x	1 unit
800	1352	2	3	glass double door	00.321.425.x	00.321.625.x	1 unit
1000	1352	2	3	glass double door	00.321.426.x	00.321.626.x	1 unit
1200	1352	2	3	glass double door	00.321.427.x	00.321.627.x	1 unit
500	2064	4	5	glass door	00.321.428.x	00.321.628.x	1 unit
800	2064	4	5	glass double door	00.321.429.x	00.321.629.x	1 unit
1000	2064	4	5	glass double door	00.321.430.x	00.321.630.x	1 unit
1200	2064	4	5	glass double door	00.321.431.x	00.321.631.x	1 unit






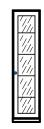
500 x 2064 mm



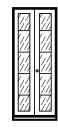
1000 x 2064 mm (Picture: 5 OH)



1200 x 2064 mm



500 x 2064 mm (Picture: 5 OH)



800 x 2064 mm (Picture: 5 OH)

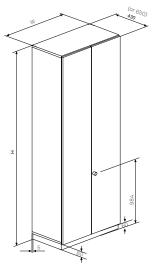


1000 x 2064 mm (Picture: 5 OH)



1200 x 2064 mm (Picture: 5 OH)

Dimensions:





Stackable cabinet with double doors 2 FH / 3 FH

- Completely bonded and doweled corpus made of melamin resin coated chipboards according to EN 14332
- Slotted, bonded back panel, 13 mm thick, as decorative rear
- Doors with metal strap hinge with softclose-automatic, opening angle 110°
- Espagnolette lock with cremone bolt and alternating cylinder (compatible with locking systems)
- Edges 2mm ABS, rounded
- Metal shelf (see order chart) RAL 9011 black, adjustable in 32 mm grid, load capacity 75 kg/qm for all compartments
- With glass double doors:
 Optional partial glass door: chipboard door with 4mm safety glass infi

Colour

Final digit of order number .1:

· Fully light grey

Final digit of order number .5:

- Body RAL 7021 black grey
- · Beech décor front

· Supply schedule

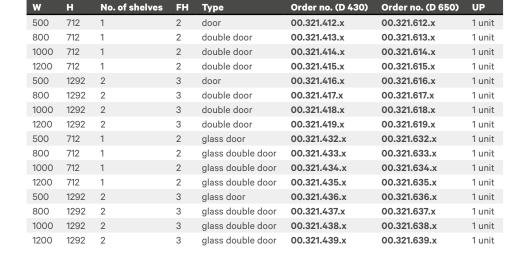
- · 1 stackable cabinet with hinged door
- 1 wall standing cabinet with partially glassed doors

How supplied

Assembled

Please note

- The doors with the knob are always right hinged (RA) in standard. Left hinged doors (LA) on request.
- Please also ask for further accessories such as clothes rails.







500 x 1292 mm

800 x 1292 mm






1000 x 1292 mm

1200 x 1292 mm





Dimensions in mm: W= Width

H = Height

OU = Office unit (50 mm)

FH = Folder height, min. 325 mm / 12,8"

Replace "x" with the number of your color choice

LH = Left hinged RH = Right hinged

Dw = Drawers

Wall-standing shelf unit 2 FH / 3 FH / 5 FH

- Completely bonded and doweled corpus made of melamin resin coated chipboards according to EN 14332
- All-around, pre-assembled pedestal with metal levelling feet to compensate surface irregularities
- Slotted, bonded back panel, 13 mm thick, as decorative rear
- Edges 2mm ABS, rounded
- Metal shelf (see order chart) 9011 black, adjustable in 32 mm grid, load capacity 75 kg/qm for all compartments

Colour

Final digit of order number .1:

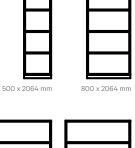
Fully light grey

Final digit of order number .5:

Body RAL 7021 black grey

Supply schedule

- 1 wall standing shelf unit
- How supplied
 - Assembled



1200 x 2064 mm

1000 x 2064 mm



W	Н	No. of shelves	FH	Order no. (D 430)	Order no. (D 650)	UP
500	772	1	2	00.321.440.x	00.321.640.x	1 unit
800	772	1	2	00.321.441.x	00.321.641.x	1 unit
1000	772	1	2	00.321.442.x	00.321.642.x	1 unit
1200	772	1	2	00.321.443.x	00.321.643.x	1 unit
500	1352	2	3	00.321.444.x	00.321.644.x	1 unit
800	1352	2	3	00.321.445.x	00.321.645.x	1 unit
1000	1352	2	3	00.321.446.x	00.321.646.x	1 unit
1200	1352	2	3	00.321.447.x	00.321.647.x	1 unit
500	2064	4	5	00.321.448.x	00.321.648.x	1 unit
800	2064	4	5	00.321.449.x	00.321.649.x	1 unit
1000	2064	4	5	00.321.450.x	00.321.650.x	1 unit
1200	2064	4	5	00.321.451.x	00.321.651.x	1 unit

Stackable shelf unit 2 FH / 3 FH

- Completely bonded and doweled corpus made of melamin resin coated chipboards according to EN 14332
- Slotted, bonded back panel, 13 mm thick, as decorative rear
- Edges 2mm ABS, rounded
- Metal shelf (see order chart) RAL 9011 black, adjustable in 32 mm grid, load capacity 75 kg/qm for all compartments

No. of shelves

• Colour

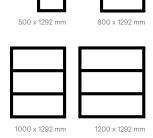
Final digit of order number .1:

Fully light grey

Final digit of order number .5:

- Body RAL 7021 black grey
- Supply schedule
- 1 stackable shelf unit
 - How supplied Assembled

Orde



er no. (D 430)	Order no. (D 650)	UP
21.452.x	00.321.652.x	1 unit
21.453.x	00.321.653.x	1 unit

300	/ 12	1	2	00.321.432.X	00.321.032.X	Turrit
800	712	1	2	00.321.453.x	00.321.653.x	1 unit
1000	712	1	2	00.321.454.x	00.321.654.x	1 unit
1200	712	1	2	00.321.455.x	00.321.655.x	1 unit
500	1292	2	3	00.321.456.x	00.321.656.x	1 unit
800	1292	2	3	00.321.457.x	00.321.657.x	1 unit
1000	1292	2	3	00.321.458.x	00.321.658.x	1 unit
1200	1292	2	3	00.321.459 x	00.321.659.x	1 unit



Dimensions in mm: W= Width

H = Height D = Depth

OU = Office unit (50 mm)

FH = Folder height, min. 325 mm / 12,8" Replace "x" with the number of your

color choice

RH = Right hinged

Dw = Drawers DU = Drawer unit



Printer Cabinet

- Printer cabinet Width 1200 mm
 Depth 650 mm
 Height 750 mm
- With cable routing set D80mm at the rear side of top cover and at the bottom of side board
- Shortened shelves for cabling through cabinet
- 28mm top board with straight ABS edge on all sides

Material / finish

 Wooden main unit bonded, three layer particle board, FP/Y E1 version, directly coated, fire protection class B2 Body, handles: light grey

- Can be adjusted with 4 levelling screws, with plinth
- All cabinets can be locked with cylinder lock
- With a centre panel
- Segment bow handle, matt nickel plated

Colour


- Main unit and shelf: RAL 7035 light grey
- Top board: RAL 7035 lightgrey with black edge

Supply schedule

• 1 Printer cabinet

How supplied

Pre assembled





Printer Rack ECO

- Bonded wooden main unit
- Can be adjusted with 4 levelling screws at the bottom board
- With cable routing grommet through top board and bottom for raised floor cabling
- 28mm top board with straight ABS edge on all sides

Colour

- Main unit and shelf: RAL 7035 light grey
- Top board: RAL 7035 lightgrey with black edge

Supply schedule

• 1 Printer cabinet

W	Н	D	Order-no.	UP
600	750	630	00.320.210.1	1 unit
1200	750	630	00.320.211.1	1 unit



High Desk, Octagonal

- High desk: perfect for discussions with several people on-site
- Octagonal with storage options for folders and equipment
- Bonded main unit

Material / Finish

 Worktop, main unit and shelves - threelayer particle board, FP/Y E1 version, directly coated, fire protection class B2

• Standards

EN 438 class for coating material

• Color

 Worktop, main unit and shelves: light-grey

Supply schedule

• 1 standing console

How supplied

Assembled

• Note

• ESD model on request

W	Н	D	Order no.	UP
1295	1150	1295	01.315.722.1	1 unit



CIC20035

Cabinet with sliding doors 2 FH / 3 FH

- Completely bonded and doweled corpus made of melamin resin coated chipboards according to EN 14332
- Cabinet with middle support wall panel
- All-around, pre-assembled pedestal with metal levelling feet to compensate surface irregularities
- Slotted, bonded back panel, 13 mm thick, as decorative rear
- Doors with smooth-running roller gears, push-cylinder lock with exchangeable cylinder (compatible with locking systems), segment bow metal handle 160 mm
- Edges 2 mm ABS, rounded

2

772

1352

1200

1200

• Metal shelf (see order chart), RAL 9011black, adjustable in 32 mm grid, load capacity 75 kg/qm for all compartments

No. of shelves

FΗ

3

Colour

Final digit of order number .1:

Fully light grey

Final digit of order number .5:

- Body RAL 7021 black grey
- Beech décor front
- Segment bow handle, matt nickel plated

Supply schedule

• 1 wall standing cabinet with sliding door

Order no. (D 650)

1 unit

1 unit

00.321.660.x


00.321.661.x

- How supplied
 - Assembled

Order no. (D 430)

00.321.460.x

00.321.461.x









Stackable cabinet with sliding doors 2 FH / 3 FH

- Completely bonded and doweled corpus made of melamin resin coated chipboards according to EN 14332
- Cabinet with middle support wall panel
- Slotted, bonded back panel, 13 mm thick, as decorative rear
- Doors with smooth-running roller gears, push-cylinder lock with exchangeable cylinder (compatible with locking systems), segment bow metal handle 160mm
- Edges 2 mm ABS, rounded
- Metal shelf (see order chart), RAL 9011black, adujustable in 32 mm grid, load capacity $75~\mathrm{kg/qm}$ for all compart-ments

Colour

Final digit of order number .1:

Fully light grey

Final digit of order number .5:

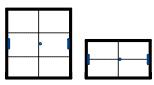
- Body RAL 7021 black grey
- Beech décor front
- · Segment bow handle, matt nickel plated

Supply schedule

• 1 stackable cabinet with sliding door

How supplied

Assembled



1200 x 1292 mm 1200 x 712 mm





W	Н	No. of shelves	FH	Order no. (D 430)	Order no. (D 650)	UP
1200	712	1	2	00.321.462.x	00.321.662.x	1 unit
1200	1292	2	3	00.321.463.x	00.321.663.x	1 unit



Cabinet with tambour doors 2 FH / 3 FH

- Completely bonded and doweled corpus made of melamin resin coated chipboards according to EN 14332
- All-around, pre-assembled pedestal with $\ \, \text{metal levelling feet to compensate} \\$ surface irregularities
- Slotted, bonded back panel, 13 mm thick, as decorative rear
- Shutter rollers made from smoothrunning plastic lamellas, right to left, push-cylinder lock with exchangeable cylinder (compatible with locking systems), segment bow metal handle 160 mm
- Edges 2mm ABS, rounded
- Metal shelf (see order chart), RAL 9011black, adujustable in 32 mm grid, load capacity 75 kg/qm

Colour

Final digit of order number .1:

Fully light grey

Final digit of order number .5:

- Body RAL 7021 black grey
- Silver roller shutter
- Segment bow handle, matt nickel plated

Supply schedule

• 1 cabinet with tambour doors

How supplied

Assembled



• (onductiv	ve version not avail	able			
W	Н	No. of shelves	FH	Order no. (D 430)	Order no. (D 650)	UP
1200	772	1	2	00.321.470.x	00.321.670.x	1 unit
1200	1352	2	3	00.321.471.x	00.321.671.x	1 unit

Stackable cabinet with tambour doors 2 FH / 3 FH

- Completely bonded and doweled corpus made of melamin resin coated chipboards according to EN 14332
- Slotted, bonded back panel, 13 mm thick, as decorative rear
- Shutter rollers made from smoothrunning plastic lamellas, right to left, push-cylinder lock with exchangeable cylinder (compatible with locking systems), segment bow metal handle 160mm
- Edges 2mm ABS, rounded
- Metal shelf (see order chart), RAL 9011black, adujustable in 32 mm grid, load capacity 75 kg/qm
- Conductive version not available

Colour

Final digit of order number .1:

Fully light grey

Final digit of order number .5:

- Body RAL 7021 black grey
- Silver roller shutter
- Segment bow handle, matt nickel plated

Supply schedule

- 1 cabinet with tambour doors
- How supplied
 - Assembled









W	Н	D	No. of shelves	FH	Order no. (D 430)	Order no. (D 650)	UP
1200	712	430	1	2	00.321.472.x	00.321.672.x	1 unit
1200	1292	430	2	3	00.321.473.x	00.321.673.x	1 unit

Dimensions in mm: W= Width

H = Height

n = reight

D = Depth

OU = Office unit (50 mm)

FH = Folder height, min. 325 mm / 12,8"

Replace x," with the number of your color choice

LH = Left hinged

Dw = Drawers

Wall-standing cabinet with drawers 2-3-4-5-7-9 drawers

- Completely bonded and doweled corpus made of melamin resin coated chipboards according to EN 14332
- · All-around, pre-assembled pedestal with metal levelling feet to compensate surface irregularities
- Slotted, bonded back panel, 13 mm thick, as decorative rear
- Edges 2 mm ABS, rounded
- Drawer cabinet version (1 SE = 32mm)
- Slides
- Soft Close full pull telescopic slides
- Load rating 650 N
- Drawer inside dimensions: 326 mm deep
- Drawer usable width = width of the cabinet: minus110 mm
- Drawers made from powder-coated sheet steel, height 91 mm, black on telescopic full pull-out slides
- Trims with segment bow metal handle
- · Numerous customer-specific variants of variable trim heights
- Top trim with cylinder lock with exchangeable cylinder
- Reciprocal pull-out locking mechanism tilt protection due to integrated counterweight

Colour

Final digit of order number .1:

Fully light grey

Final digit of order number .5:

- Body RAL 7021 black grey
- Beech décor front
- Segment bow handle, matt nickel plated

Supply schedule

• 1 wall-standing cabinet with drawers

How supplied

Assembled

Dw Drawers (1 DU = 32 mm) Order no.(D 430) Order no.(D 650) 800 772 2 11DU Top drawer / 1 x 11DU 00.321.474.x 00.321.674.x 1 unit 800 772 3 7 DU Top drawer / 1 x 7 DU / 1 x 8 DU 00.321.475.x 00.321.675.x 1 unit 800 772 4 7 DU Top drawer / 2 x 4 DU / 1 x 7 DU 00.321.476.x 00.321.676.x 1 unit 800 772 4 7 DU Top drawer / 3 x 5 DU 00.321.477.x 00.321.677.x 1 unit 4 800 1352 7 DU Top drawer / 3 x 11 DU 00.321.478.x 00.321.678.x 1 unit 7 DU Top drawer / 3 x 8 DU / 1 x 9 DU 00.321.479.x 00.321.679.x 800 1352 5 1 unit 7 DU Top drawer / 3 x 4 DU / 2 x 6 800 1352 7 00.321.480.x 00.321.680.x 1 unit DU / 1 x 9 DU 800 1352 9 7 DU Top drawer / 7 x 4 DU / 1 x 5 DU 00.321.481.x 00.321.681.x 1 unit 1000 772 2 11 DU Top drawer / 1 x 11 DU 00.321.482.x 00.321.682.x 1 unit 1000 772 3 7 DU Top drawer / 1 x 7 DU / 1 x 8 DU 00.321.483.x 00.321.683.x 1 unit 7 SDU Top drawer / 2 x 4 DU / 1 x 7 00.321.484.x 00.321.684.x 1000 772 4 1 unit 4 1000 772 7 DU Top drawer / 3 x 5 DU 00.321.485.x 00.321.685.x 1 unit 1000 1352 4 00.321.486.x 00.321.686.x 7 DU Top drawer / 3 x 11 DU 1 unit 1000 1352 5 7 DU Top drawer / 3 x 8 DU / 1 x 9 DU 00.321.487.x 00.321.687.x 1 unit 7 DU Top drawer / 3 x 4 DU / 2 x 6 1000 1352 7 00.321.488.x 00.321.688.x 1 unit DU / 1 x 9 DU 1000 1352 9 7 DU Top drawer / 7 x 4 DU / 1 x 5 DU 00.321.489.x 00.321.689.x 1 unit 2 1200 772 11 DU Top drawer / 1 x 11 DU 00.321.490.x 00.321.690.x 1 unit 7 DU Top drawer / 1 x 7 DU / 1 x 8 DU 00.321.491.x 00.321.691.x 1200 772 3 1 unit 1200 772 4 7 DU Top drawer / 2 x 4 DU / 1 x 7 DU 00.321.492.x 00.321.692.x 1 unit 1200 772 4 7 DU Top drawer / 3 x 5 DU 00.321.493.x 00.321.693.x 1 unit 1200 1352 4 7 DU Top drawer / 3 x 11 DU 00.321.494.x 00.321.694.x 1 unit 7 DU Top drawer / 3 x 8 DU / 1 x 9 DU 1200 1352 00.321.495.x 00.321.695.x 1 unit 7 DU Top drawer / 3 x 4 DU / 2 x 6 1200 1352 7 00.321.496.x 00.321.696.x 1 unit DU / 1 x 9 DU 1200 1352 9 7 DU Top drawer / 7 x 4 DU / 1 x 5 DU 00.321.497.x 00.321.697.x 1 unit

22 SE





800 x 772 mm





800 x 772 mm

40 SE









800 x 1352 mm



Suspension frame cabinet 2/3 drawers

- Completely bonded and doweled corpus made of melamin resin coated chipboards according to EN 14332
- All-around, pre-assembled pedestal with $\ \, \text{metal levelling feet to compensate} \\$ surface irregularities
- Slotted, bonded back panel, 13 mm thick, as decorative rear
- Edges 2mm ABS, rounded
- Suspension frame from powder-coated sheet-steel, black, on telescopic slides, load rating 650 N
- With soft-close automatic
- Trims with segment bow metal handle 160 mm
- Top trim with cylinder lock with exchangeable cylinder
- Reciprocal pull-out locking mechanism tilt protection due to integrated counterweight

Colour

Final digit of order number .1:

Fully light grey

Final digit of order number .5:

- Body RAL 7021 black grey
- Beech décor front
- Segment bow handle, matt nickel plated

How supplied

Assembled







W	Н	No. of drawers	Order no. (D 430)	Order no. (D 650)	UP
800	772	2	00.321.498.x	00.321.698.x	1 unit
800	1352	3	00.321.499.x	00.321.699.x	1 unit

Safe-deposit cabinet with 8 compartments

- Completely bonded and doweled corpus made of melamin resin coated chipboards according to EN 14332
- All-around, pre-assembled pedestal with metal levelling feet to compensate surface irregularities
- Slotted, bonded back panel, 13 mm thick, as decorative rear
- 8 doors (4 left hinged, 4 right hinged)
- Doors with metal strap hinge with softclose-automatic, opening angle 110°
- Flush lock with changeable locking cylinder
- Edges 2 mm ABS, rounded
- Middle support wall panel and fixed installed shelves (Chipboard shelf volume-conductive in ESD version)

Final digit of order number .1:

Fully light grey

Final digit of order number .5:

- Body RAL 7021 black grey
- Beech décor front

Supply schedule

- 1 Safe-deposit cabinet with individually locking doors.
- How supplied
 - Assembled



W	Н	D	Order-no.	UP
1200	2064	430	00.321.500.x	1 unit

Dimensions in mm: W= Width

H = Height D = Depth

OU = Office unit (50 mm)
FH = Folder height, min. 325 mm / 12,8"
Replace "x" with the number of your

color choice

LH = Left hinged RH = Right hinged

Dw = Drawers DU = Drawer unit

KNÜRR® SIT-STAND WORKSTATION

The base for a healthy office environment



Accessories:



Pedestals



Vertical Cable Guide



Horizontal Cable Duct

Desk, light grey 04.322.	
Desk, nelson oak 04.322.	225.B 1 unit
Vertical cable management 04.322.	231.9 1 unit
Horizontal cable management 04.322.	235.9 1 unit
Pedestal 1/3x3 OU, D600 00.321. §	550.1 1 unit
Pedestal 1/3/6 OU, D600 00.321. §	551.1 1 unit



Sit-Stand vs. Fixed Height Workstations

At least 80 per cent of work on computer screens is still done sitting down. Permanent sitting, unfavourable and restricted sitting posture, one-sided movements and so-called forced postures place considerable strain on the support and movement apparatus in the neck, shoulder and back area.

Numerous occupational health studies prove this: In the office, every opportunity for more movement at work should be used, because two thirds of all users of sit-stand desks have demonstrably fewer

complaints in the back and neck area. Occupational physicians report about 40 per cent less absenteeism due to incapacity to work. Alternating between sitting and standing while working promotes general well-being, activates the heart and circulation, and prevents muscle inactivity. But that's not all: sitting/standing workplaces have been proven to contribute to better motivation and job satisfaction among employees - their performance increases by up to 20 per cent.

- Relief of the spine
- Activation of the cardiovascular system
- For every office workplace
- Promotes motivation and performance

- Reduction of days lost due to illness
- For all body sizes
- Electromotive height adjustment



- Three-part telescopic column
- Ambient temperature at installation site:
 - +10° to +40 (only suitable for dry rooms)
- Power supply: 230V / 50Hz
- Power consumption: max. 350W (standby: 0.1W)
- Duty cycle: 10% ~ 6 min./H or 2 min. continuous operation at full load
- Lifting speed: max. 38mm/s (without load)
- Adjustment range: 630mm to 1270mm (640mm)
- Noise level: < 55dB
- Stable base frame with variable-width steel traverse
- Tabletop 30 mm, HPL Coated with 3 mm ABS edging
- Dimensions: W x D 1600 x 800 mm
- Surface load: 80 kg
- Packaging units for easy self-assembly

