


# **KNÜRR ERGOCON®**

11 to 36



## THE ULTIMATE 24/7 CONSOLE FOR CRITICAL OPERATIONS

The new **Knürr Ergocon**<sup>®</sup> console sets the standard for the most demanding 24-hour deployments in various types of control rooms and control suites:

- Best possible ergonomics, using multidimensional setting options on three axes (table height, monitor height, and viewing distance).
- Solutions for individual areas of application and perfect device integration from a wide variety of console models.

- In combination with Knürr Ergocontrol, each user can have customized settings. This free seating concept guarantees efficient workstation ergonomics.

With many years of experience in equipping mission-critical control centers, our Vertiv workstation experts design perfectly adapted workstations for emergency service organizations such as fire departments, rescue services, disaster and civil protection, police, as well as for private security centers.

## **Knürr Ergocon®**

with new KVM-ready technology cabinet



Choice between four different base frame widths

- 1400 mm
- 1800 mm
- 2200 mm .
- 2x1400 mm for extra-large consoles
- design of control centers
- DIN EN 527 defines workstation types with minimum requirements for range of settings: Type A: min. 650 to 1,250 mm Type D: min. 680 to 1,180 mm We fulfill both requirements!\*

Stable c-base frame for maximum legroom.

Optional colored decorative strips made of extruded aluminum for a personal touch.



### Modern colors

Base frame in RAL 9006 White aluminium. Tabletop, decorative strips, and wood trim on technology cabinet available in six different designs.

#### Secure monitor connection

Highest flexibility using single-level and two-level monitor rails, with the option of motorized height and depth adjustment.

#### \_Comfortable height adjustment

Simple height adjustment for working and monitor levels, with memory function (standard).

# Integrated passive ventilation concept

10 11

Guarantees maximum reliability of IT components.

### \_KVM-ready technology cabinet

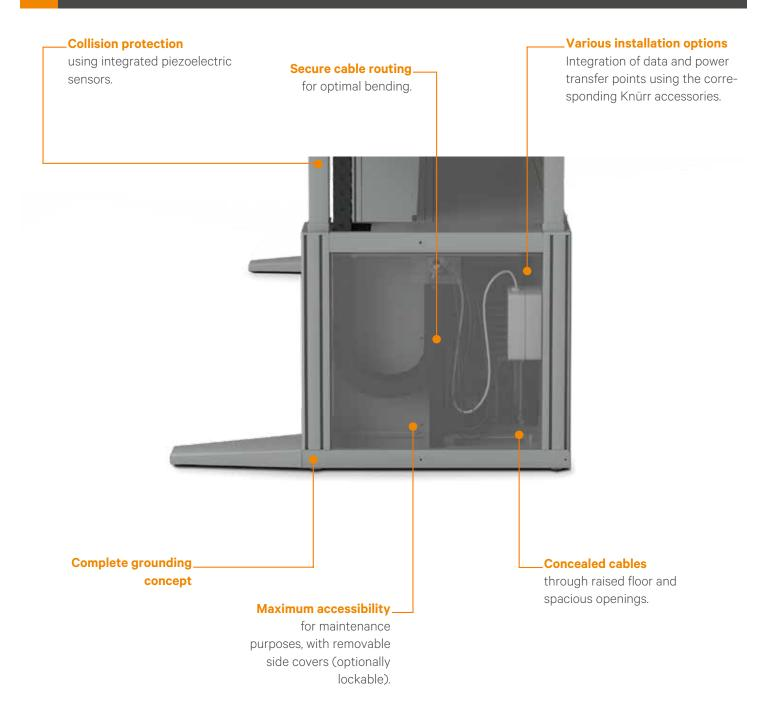
With up to 3x6 RU 19" installation space for the perfect integration of KVM switches, SFF-PC, power distribution, cable management accessories, and much more.

## Knürr Ergocon®

The right console for your specific application!

To keep up with the growing requirements for control center consoles, we have developed the new Knürr Ergocon console in three different designs: The common element is the new multifunctional side compartment.

### Clever side compartment with multiple features:





### **1** Installation module

Area of application: Technical integration with max. 3x1 RU 19" installation space under the tabletop, typical for video extender applications.



## 2 KVM-ready technology cabinet

Area of application: Up to 3x6 RU for integrating technology, typical for KVM applications, SFF or microworkstations.



### **3** Workstation technology cabinet in base

Area of application: Maximum technical integration for tower or 19" workstation requiring much space, typical for powerful servers and rack-mounted equipment directly on the console.



## **Rectangular consoles:**



## **Application:**

Especially suited for efficient setups in rows in front of large-format screens on a wall.

A single console can also be efficiently placed into the existing infrastructure, saving space due its rectangular shape. Rectangular workstations are especially recommended for changing activities between manual writing work and computer-supported work. Our rectangular consoles are available not only in a single-level design, but also as a bi-level table, with the rear level able to drop To meet your specific requirements, you have a choice between **four different widths**:

- 1600 mm
- (base width 1400 mm) • 2000 mm
- (base width 1800 mm) • **2400mm**
- (base width 2200mm)
- **3000 mm** (base width 2x1400 mm)



Single-level work surface



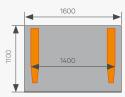
Bi-level work surface

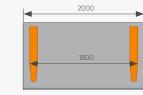
down 70 mm.




## **Dimensions:**

### Single-level work surface:





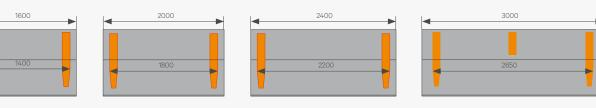




### **Bi-level work surface:**

600 500

¥





**Curved consoles:** 





Convex arrangement, large radius



Convex arrangement, small radius



Concave arrangement

## **Application:**

Especially suited for circular arrangement of consoles in control rooms.

The innovative curved tabletops offer clear advantages: They can be arranged in various curve shapes, whether tight or open, concave or convex.

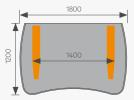
For single consoles, the ergonomically rounded tabletops play a significant role in reducing the risk of hitting table corners in heavily trafficked control rooms. Our curved consoles are also available in a single-level design, as well as a bi-level table, with the rear level capable of lowering 70mm. To meet your specific requirements, you have achoice between **four different** widths:

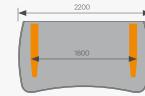
- 1800 mm
- (base width 1400 mm) • **2200mm**
- (base width 1800mm) 2600mm (base width 2200mm)
- **3100 mm** (base width 2x1400 mm)



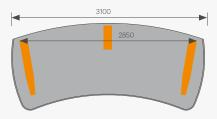
## **Dimensions:**

#### Single-level work surface:

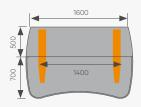


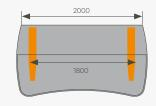


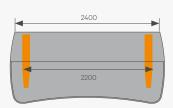


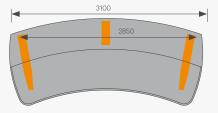


#### **Bi-level work surface:**











### **Monitor levels:**

The monitor level is the main element found above the working surface. To offer the user optimal ergonomics, Knürr has three different designs for monitor placement:









Hfix single-level







H/D-A single-level





H-A two-level

1. Heightfix (H-Fix):

The horizontal function rail with integrated cable duct guarantees secure and stable monitor mounting. This allows the tabletop below the monitor to remain free for other devices or desk attachments. Large-volume energy chains provide for protected and orderly cable routing.

The patented multi-function unit establishes the basic framework for any monitor mount. It incorporates functions such as concealed cable routing and mounting for the vertical columns (as well as the optional Knürr-DICON personal docking units).

#### 2. Height-adjustable (H-A):

Above and beyond the functions of the H-Fix monitor level, the H-A version offers infinitely variable electrical height adjustment for monitors. Secure operation is always certain with the integrated piezoelectric sensors for collision protection.



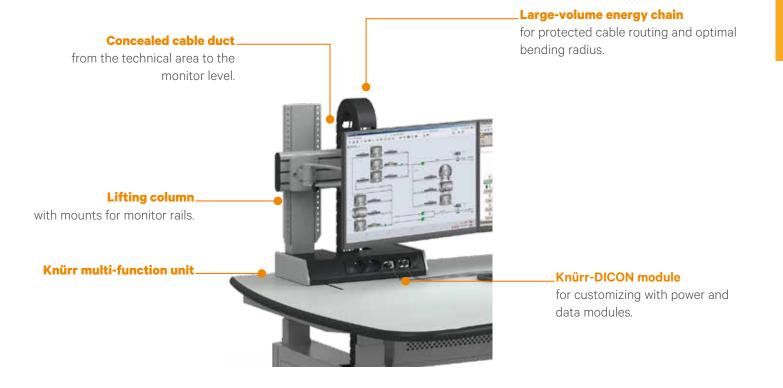
H/D-A two-level

# 3. Height- and depth-adjustable (H/D-A):

In addition to the functions of the H-Fix and H-A monitor levels, this version is equipped with completely concealed, electrical depth adjustment. This allows the user to adjust all levels as they see fit for the best possible ergonomics and the optimal viewing distance to the monitors.



## Knürr multi-function unit:





### **Colors:**



- Tabletop in RAL7035, Light grey
- Sheet metal parts and aluminum profiles in RAL9006, White aluminium

#### **Depending on design:**

Α

.C

- Installation module or KVM technology cabinet in RAL9006, White aluminium
- Workstation technology cabinet in base in RAL9006, White aluminium



- Tabletop in Pine black wood pattern
- Sheet metal parts and aluminum profiles in RAL9006, White aluminium

#### **Depending on design:**

- Installation module or KVM technology cabinet in RAL9006, White aluminium
  - Workstation technology cabinet in base in RAL9006, White aluminium with front panel in Pine black wood pattern



- Tabletop in Beech wood pattern
- Sheet metal parts and aluminum profiles in RAL9006, White aluminium

#### Depending on design:

- Installation module or KVM technology cabinet in RAL9006, White aluminium
- Workstation technology cabinet in base in RAL9006, White aluminium with front panel in Beech wood pattern



- Tabletop in Nelson oak wood pattern
- Sheet metal parts and aluminum profiles in RAL9006, White aluminium

#### Depending on design:

.B

.D

.F

- Installation module or KVM technology cabinet in RAL9006, White aluminium
- Workstation technology cabinet in base in RAL9006, White aluminium with front panel in Nelson oak wood pattern



- Tabletop in Nano bronzo doha
- Sheet metal parts and aluminum profiles in **RAL9006,** White aluminium

#### **Depending on design:**

- Installation module or KVM technology cabinet in RAL9006, White aluminium
- Workstation technology cabinet in base in RAL9006, White aluminium



- Tabletop in Maple wood pattern
- Sheet metal parts and aluminum profiles in RAL9006, White aluminium

#### Depending on design:

- Installation module or KVM technology cabinet in RAL9006, White aluminium
- Workstation technology cabinet in base in RAL9006, White aluminium with front panel in Maple wood pattern

22

.E



## **Decorative panels:**
















Maple wood pattern

Individual corporate logo

RAL7021, Nelson oak Black grey wood pattern

k Pine black n wood pattern Nano bronzo doha Beech wood pattern



## Knürr Ergocon®

Configurator



## The possibilities are impressive!

# Over 2,000 variations are available, using the configurable part numbers.

This lets you put together the perfect console, designed specifically to meet your tastes and requirements. You can include an installation module, KVM-ready technology cabinet in the base, rectangular or curved tabletop, single-level or bi-level design, and up to two-level monitor rails with depth adjustment.

You will always find the right Knürr console for your particular application!



Using the **Knürr Ergocon® configuration table**, you can specify the console that is best for you.

Part no.:	04.500.			
Base widths		Maritanland	Oslar	
	Tabletop shape	Monitor level	Color	
A = B1400 Installation module	<b>0 =</b> Rectangular	<b>0</b> = without	<b>A =</b> RAL 7035	
<b>B</b> = B1400 KVM-ready technology cabinet	<b>1 =</b> Rectangular, bi-level	<b>1</b> = H-Fix single-level	<b>B</b> = Nelson oak	
<b>C</b> = B1400 Workstation technology cabinet in base	2 = Curved	<b>2</b> = H-Fix two-level	<b>C =</b> Pine black	
<b>D</b> = B1800 Installation module	<b>3</b> = Curved, bi-level	<b>3</b> = H-A single-level	<b>D</b> = Nano bronzo doha	
E = B1800 KVM-ready technology cabinet		<b>4</b> = H-A two-level	E = Beech	
F = B1800 Workstation technology cabinet in base		5 = H/D-A single-level	F = Maple	
<b>G</b> = B2200 Installation module		6 = H/D-A two-level		
H = B2200 KVM-ready technology cabinet				
I = B2200 Workstation technology cabinet in base				
J = 2x B1400 Installation module				
K = 2x B1400 KVM-ready technology cabinet				
L = 2x B1400 Workstation technology cabinet in base				
	_			
ample configuration (see image, left):				
ase width: B2200mm workstation technology cabinet in base abletop: curved, single-level Ionitor level: height/depth-adjustable, single-level abletop color: RAL7035, Light grey				
Base widths	Tabletop shape	Monitor level	Color	
	2	5	Α	

Configuration number:	04.500.I25.A
ooningulation number.	04.000120.A

## **Knürr Ergocontrol**

Intelligent control for workstations in control rooms!



## Advantages



### Ergonomics as a factor in productivity and wellbeing – easy to handle and comfortable to use.

Up to 1,000 different users can log in to the console via RFID and store their own personal settings for seated position, standing position, and monitor distance using the Knürr Ergocontrol system. Stored settings can be called up at any console networked to a user group, which means up to 48 different consoles are ready to be automatically adjusted to any user in that group.

- Smart **multi-user** control
- Improves the actual use of the setting options
- Free choice of seats in large control rooms
- User-specific storage of settings
- Future-proof using open interfaces



## Main features



## **Accessories**

Flat display mount, decorative panels, and integrated technology



### Flat display mount

- Flat display mount for displays with VESA mount, 100 mm
- With integrated cable duct
- For mounting on Knürr IM function rail
- Integrated quick-mount system

#### • Material / Surface Type D-G

Version

Type IM short (130 mm)

Type IM medium (130+150 mm)

Type IM double (130+200+150 mm)

Type IM long (130+200 mm)

• Swivel arms: Die-cast aluminum, powdered RAL 9006 White aluminium

Height compensation

plate

- Adapter: Sheet steel powdered smooth,
- RAL9006 White aluminium
- Covers on monitor arms: Plastic, clear

#### Supply schedule

1x flat display mount

Load capacity


- with height compensation plate
- Fasteners
- How supplied
  - In sets

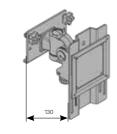
15 kg

15 kg

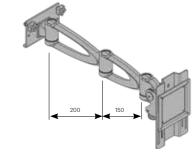
15 kg

15 kg

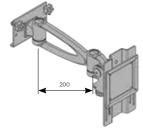




Flat display mount IM short



Flat display mount IM medium



Order-no.

04.501.010.7

04.501.011.7

04.501.012.7

04.501.013.7

UP

1 unit

1 unit

1 unit

1 unit

Flat display mount IM long

Flat display mount IM double



#### **Decorative panels**

• For customized design of Ergocon aluminum profiles

٠	Supply	schedule
---	--------	----------

• 1 decorative panel

Version	Order-no.	UP
RAL7035, Light grey	04.501.004.A	1 unit
Nelson oak wood pattern	04.501.004.B	1 unit
Pine black wood pattern	04.501.004.C	1 unit
Nano bronzo doha	04.501.004.D	1 unit
Beech wood pattern	04.501.004.E	1 unit
Maple wood pattern	04.501.004.F	1 unit
RAL7021, Black grey	04.501.004.G	1 unit







Nelson oak wood pattern



Pine black wood pattern



Nano bronzo doha



Beech wood pattern





RAL7021, Black grey



Individual corporate logo

Dimensions in mm:	W = width H = height D = depth h = installation height t = usable depth L = length	1
Conversion:	1 inch = 25.4 mm 1 pound = 453.6 g	ł

RU = Number of standard height units,1 RU = 44,45 mm 19" = 482.6 mm, (suited to 19" installation acc. to DIN 41494) UP = Unit of packaging kg = weight

Replace 'x' with the last digit of your color choice

#### Knürr-Dicon for multi-function unit

- Suitable for integration in the Ergocon multi-function unit
- Customizable power and data supply unit
- Available in three country versions (DE-Germany, F-France, CH-Switzerland) with two or three power outlets (for CH: one or two)
- Flexible equipping of data module elements using keystone mounts

#### • Material/surface

- Housing: closed sheet steel profile,
- galvanized, powder-coated structurePlastic parts: Vampamid 6 0024 VO
- (UL94), recyclable • Center core: continuous power rails, brass

#### • Approvals/certificates

• CE label in accordance with:

- Low-voltage guideline 2014/35/EU
- EMC guideline 2014/30/EU
- RoHS guideline 2011/65/EU
- Bureau Veritas BG certificate
- (factory inspection)Bureau Veritas CB certificate

#### Colors

- Housing: RAL 9005 Jet black microstructure
- Plastic parts: black

#### • Load capacity

- 100–240 V AC/16 A (Schuko and France)
- 100–240 V AC/10 A (Switzerland)

#### • Supply schedule

- 1 power outlet strip
- 2 fastening brackets





4x unit Schuko



4x unit French (UTE)



4x unit Switzerland (Type 13) with 10 A fuse

Model	Input	values	Input plug			Outputs		Part No.
				DE	F	сн	Data modules	
	Voltage	Current		Schuko	UTE	Type 13		
4x	230 V	16 A	GST-18	2			2	03.300.022.8
4x	230 V	16 A	GST-18		2		2	03.400.022.8
4x	230 V	16 A	GST-18			1	2	03.701.012.8
4x	230 V	16 A	GST-18			2	1	03.701.021.8

Kuiina Diaan maantina plataa and Kaastana mad	
Knürr-Dicon mounting plates and Keystone mode	ules
Mounting plate simple	03.322.054.8
Mounting plate 1x Keystone	03.322.055.8
Mounting plate 2x Keystone	03.322.056.8
Mounting plate 1x VGA	03.322.057.8
Keystone module USB 3.0	03.322.058.1
Keystone module RJ45 Cat.6A	03.322.059.1
Keystone module HDMI	03.322.060.1
Keystone module AUDIO 3.5 mm 4-pin stereo	03.322.061.1
Keystone module VGA	03.322.062.1

#### Version: Socket – socket for all modules

	USB 3.0	RJ 45	НДМІ	Audio	VGA
Mounting plate 1x Keystone	1x	1x	1x	1x	-
Mounting plate 2x Keystone	2x	2x	2x	2x	-
Mounting plate 1x VGA	-	-	-	-	1x







Mounting plate 2x Keystone

Mounting plate 1x VGA



DOS00467

#### Supply cable for Knürr-DICON unit

- Network plug CEE/VII GST 18 socket (Wieland)
- Line H05VV-F3G 1.5 mm2

- Color • White
- Note
  - Please find further Knürr Dicon versions for worktop integration on page 264.



L	Order-no.	UP
2.0 m	04.000.040.0	1 unit
5.0 m	04.000.041.0	1 unit

### Data transfer point RJ45

- Suited for the installation of up to five RJ45 keystone elements.
- For simple attachment in Ergocon side compartment.

#### Material/surface .

• Sheet steel, powder-coated RAL9006, White aluminium

#### • Supply schedule

- 1x mounting bracket with fasteners
- How supplied In sets
- Note
  - Please order the accompanying Keystone elements separately.

Version	Order-no.	UP
Data transfer point	04.501.035.7	1 unit
Keystone module RJ45 Cat.6A	03.322.059.1	1 unit





Dimensions in mm: W = width	RU = Number of standard height
H = height	units.1 RU = 44.45 mm
D = depth h = installation height t = usable depth L = length	19" = 4826 mm, (suited to 19" installation acc. to DIN 41494) UP = Unit of packaging kg = weight

Replace 'x' with the last digit of your color choice

1 inch = 25.4 mm Conversion: 1 pound = 453.6 g

31

#### Support bracket for power distributor

- Suitable for installation of max. 2 Knürr 19" DI strip PDUs or a power distributor box.
- For simple attachment in Ergocon side compartment.

#### • Material/surface


• Sheet steel, powder-coated RAL9006, White aluminium

### Supply schedule

- 1x support bracket with fasteners
- How supplied
- In sets
- Note
  - Please order power distribution units separately.

Version	Order-no.	UP
Support bracket	04.501.036.7	1 unit





## Accessories

# Suitable for consoles with workstation technology cabinet in base!

### 19" Mounting-Set 6 RU

- Suitable for consoles with workstation technology cabinet in base
- Space saving installation of 19" equipment like patch panels, switches or socket strips
- Assembly of equipment on 19" profile using hole matrix and cage nuts

#### Material/surface

19" Mounting-Set, 6 RU

Version

Sheet steel, powder-coated, RAL9006, White Aluminum

#### • Supply schedule

1x 19" Mounting-Set 6 RUMounting material

#### How supplied

In sets

#### Note

• Please order suitable fastening materials for 19" components separately.

Order-no.	UP
04.501.039.7	1 unit

### 19" swivel frame, 4 RU

- Suitable for consoles with workstation technology cabinet in base
- Attachment for 19" swivel frame on the floor frame of the technology cabinet in the workstation base using depth members
- Assembly of equipment on 19" profile using hole matrix and cage nuts

#### • Material/surface

 Sheet steel, powder-coated, RAL7021, Black grey

- Supply schedule • 1x 19" frame
- How supplied
  Pre-mounted
- Note
  - Please order suitable fastening materials for 19" components separately.



SCOT .

19" swivel frame, 4 RU

1 unit

04.501.040.8

Version



#### Extension Module for workstation technology cabinet

- Suitable for consoles with workstation technology cabinet in base.
- Extension of workstation technology cabinet by 200mm in depth to create space for equipment with larger depth.

#### Material

• Sheet steel, powder-coated

#### . Surface

- RAL9006, White Aluminum
- Supply schedule
- 1 Extension module Mounting material

#### How supplied

In sets

Version	Order-no.	UP
Extension module 200mm W1400	04.501.070.7	1 unit
Extension module 200mm W1800	04.501.071.7	1 unit
Extension module 200mm W2200	04.501.072.7	1 unit

#### **Cable bridge**

• Suitable for consoles with technology cabinet in workstation base

#### Material

Cable bridge, steel, coated

#### Supply schedule .

• 1x cable bridge with fasteners

•	Ho	w	supplied
	•	In	sets

- Dimensions
  - Height 60 mm, depth 60 mm length fits to technology cabinet in the base





Version	Order-no.	UP
For base width 1400 mm	04.501.030.9	1 unit
For base width 1800 mm	04.501.031.9	1 unit
For base width 2200 mm	04.501.032.9	1 unit

#### 19" frame, 8 RU

- Suitable for consoles with technology cabinet in workstation base
- 19" frame for attachment of 19" components and mounting plates
- Attachment of 19" frame on the floor frame of the technology cabinet in the workstation base using depth members, thereby adjustable
- Mounting equipment on 19" profile using t-slots and speed nuts, thereby allowing infinite height adjustment

#### • Material

- 19" adapter plate and frame cover made of sheet steel (powder-coated structure)
- 19" profile made of extruded aluminum, blank

#### Surface

• Adapter plate RAL 9011, Graphite black

#### Supply schedule

- 1 adapter plate
- 1 frame cover
- 2 depth members
- 2 19" profiles

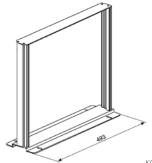
#### How supplied .

Pre-mounted

#### Dimensions

• Please order suitable fastening materials for 19" components with order (see page 132).

Version	Order-no.	UP	Dimensions in mm: W = w
19" frame, 8 RU	04.412.650.7	1 unit	H = h



KON20032

- RU = Number of standard height units;1 RU = 44.45 mm 19" = 482.6 mm, (suited to 19" installation

- acc. to DIN 41494) UP = Unit of packaging
- kg = weight

H = height D = depth h = installation height t = usable depth L = length

1 inch = 25.4 mm 1 pound = 453.6 a

Conversion:

Replace 'x' with the last digit of your color choice

# 19" accessories

Suitable for consoles with KVM-ready technology cabinet!



### 19" shelf, 2 RU fixed

- For mounting in cabinets with fixed 19" installation, frontal
- Simple and fast mounting on 19" profilesAlso for swivel frame in 19" cabinet and
- 19" housing

#### • Surface/color

- Powder-coated structure
- RAL 7035 Light grey

#### • Material

• Sheet steel 1.5 mm

### • Load capacity


20 kg static

- Supply schedule
  - 1 shelf, fixedMounting material
- How supplied
   In sets



MIR00373





MIR00375

W	н	WxL	Order-no.	UP
482.6	88.1	442 x 280	01.102.731.1.001	1 unit
482.6	88.1	442 x 380	01.102.731.1.002	1 unit



#### 19" cable routing plate, 1 RU

- For orderly cable routing.
- Material/surface
  - Type 1: Front plate sheet steel 1.5 mm, powder-coated.
- Color
  - RAL 7035 Light grey
- Outer dimensions
  - Cable routing: • Type 1: 55 x 22 mm. plastic

Supply schedule	
-----------------	--

- 1 19" front plate5 cable routers
- How supplied
   Pre-mounted

• Supply schedule

How supplied

In sets

• 10 cable routers.


- Note
  - When ordering, please also order suitable front plate fasteners

Order-no.

05.040.112.9

UP

10 units



	Type	1: 55 X	ZZ MM,	plastic	

W	RU	Mount depth	Version	Order-no.	UP
483	1	from 80 mm	Туре 1	05.040.111.1	1 unit

### **Cable router ring**

- For orderly cable routing
- Dimensions: outer 61 mm x 42.5 mm. Inner 52 mm x 23 mm.
- Material/surface
  - Cable holder: PPO, similar to RAL 7035 Light grey.
  - Soft rubber profile: EPDM, similar to RAL 7021 Black grey.

### Version

Insertable

# Fillister head screw

• IEC DIN 967

How suppliedIn sets

#### • Supply schedule

• 50 fillister head screws, Form Z

W	н	D	Version	Order-no.	UP
			M5 x 10	05.041.330.9	1 set
			M5 x 16	05.041.331.9	1 set
			M6 x 10	05.041.332.9	1 set
			M6 x 16	05.041.333.9	1 set

### Cage nuts

- Clips into profiles with hole matrix
- How supplied
   In sets

- Supply schedule
  - 50 cage nuts, sheet metal, 1.5mm

Version	Order-no.	UP
M5: sheet metal, 1.5 mm	05.041.513.7	1 set
M6: sheet metal, 1.5 mm	05.041.514.7	1 set

-		And Personne of Concession, Name
18		
3		
	-	

MEC20158



MEC20140



MEC20139

# Link-up container and link-up duct

### Knürr Ergocon® Link-up container

- Basic body of link-up container with storage compartment H150mm and garage for Ergocon mobile drawer unit
- Generous technical module with 19" frame in the rear area
- Removable perforated rear panel (optionally lockable or with push lock)
- Link-up duct on both sides for lateral connection to the Knürr Ergocon®
- console for optimised cabling • Removable top cover on link-up ducts for best accessibility
- Free-form table top with high-quality HPL coating and all-round ABS edge banding

#### . Material

Version

- Link-up container:
- Basic body: Wooden corpus, coated Tabletop: HPL coated with ABS edging
- Removable rear panel . Sheet steel, powder coated

#### Surface

- Basic body, rear panel and link-up ducts completely in RAL9006, White Aluminum
- Tabletop .A in RAL7035, Light Grey, ABS edging in black (Different tabletop colors are available to match the console design)

#### Supply schedule

- 1 Link-up container
- 1 Tabletop
- 2 Link-up ducts

#### How supplied

Pre-mounted

#### . Note

- The overall dimensions, the tabletop shape and the tabletop colour vary depending on the project.
- Please order suitable roller containers or shelves separately.

Order-no.

04.501.080.A

04.501.081.A

04.501.085.7

UP

1 unit

1 unit

1 unit







Link-up container 1 module 20° convex
Link-up container 2 modules 20° convex
Storage shelf for link-up container

### Knürr Ergocon® Link-up duct

- Link-up duct for connection of two Knürr Ergocon<sup>®</sup> consoles.
- Removable top cover on link-up ducts for best accessibility and optimised cabling

#### Material


Cover panels: Wooden elements, coated • . Mounting brackets: sheet steel, powder coated

#### Surface

• RAL 9006, White Aluminum

- Dimensions
  - Project specific
- Supply schedule .
  - 1 Link-up duct
  - Mounting Material
- · How supplied
  - In sets





Version	Order-no.	UP
Link-up duct, straight version	04.501.090.7	1 unit
Link-up duct, 20° convex version	04.501.091.7	1 unit

#### Dimensions in mm: W = width

- H = height D = depth h = installation height
- = usable depth L = length
- Conversion:
- units,1 RU = 44.45 mm 19" = 482.6 mm, (suited to 19" installation acc. to DIN 41494) UP = Unit of packaging

RU = Number of standard height

kg = weight

1 inch = 25.4 mm 1 pound = 453.6 g

Replace 'x' with the last digit of your color choice