

CONTRACT FURNITURE

245 to 256



Knürr Cabinets

Premium in every Detail

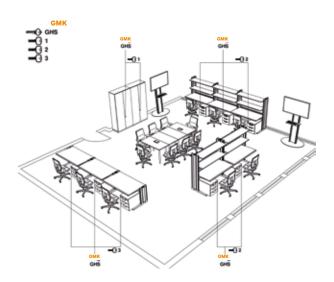


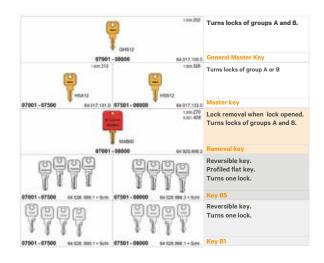


INDIVIDUALLY CONFIGURABLE LOCKING SYSTEM

- General Master Key (GMK) for all locking categories.
- Changeable cylinder system.
- Allows future customization.







- The contoured key profile ensures a high technical copy protection, owing to a testing unit both at lock and cylinder.
- Combines within the locking system.

- Sophisticated system with attractive value-for-money.
- Highest product quality and reliability for long-term use.

Finishes:













Design .1 light grey (On request .7 ESD light grey)

Design .5 beech Individual finishes optional (on request)



*Electrostatic discharge

Knürr Cabinets

Order system – Double door cabinets

Wall-standing cabinet with double doors / Glass door cabinet 2 FH / 3 FH / 5 FH $\,$

- Completely bonded and doweled corpus made of melamin resin coated chipboards according to EN 14332
- All-around, pre-assembled pedestal with metal levelling feet to compensate surface irregularities
- Slotted, bonded back panel, 13 mm thick, as decorative rear
- Doors with metal strap hinge with softclose-automatic, opening angle 110°
- Espagnolette lock with cremone bolt and alternating cylinder (compatible with locking systems)
- Edges 2 mm ABS, rounded
- Metal shelf (see order chart) RAL 9011 black, adjustable in 32 mm grid, load capacity 75 kg/qm for all compartments
- With glass double doors:
 Optional partial glass door: chipboard door with 4mm safety glass infill

• Colour

Final digit of order number .1:

Fully light grey

Final digit of order number .5:

- Body RAL 7021 black grey
- Beech décor front

Supply schedule

- 1 wall standing cabinet with hinged door
 With glass door:
- 1 wall standing cabinet with partially glassed door

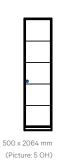
How supplied

Assembled

Please note

 The doors with the knob are always right hinged (RA) in standard. Left hinged doors (LA) on request.


W	Н	No. of shelves	FH	Туре	Order no. (D 430)	Order no. (D 650)	UP
500	772	1	2	door	00.321.400.x	00.321.600.x	1 unit
800	772	1	2	double door	00.321.401.x	00.321.601.x	1 unit
1000	772	1	2	double door	00.321.402.x	00.321.602.x	1 unit
1200	772	1	2	double door	00.321.403.x	00.321.603.x	1 unit
500	1352	2	3	door	00.321.404.x	00.321.604.x	1 unit
800	1352	2	3	double door	00.321.405.x	00.321.605.x	1 unit
1000	1352	2	3	double door	00.321.406.x	00.321.606.x	1 unit
1200	1352	2	3	double door	00.321.407.x	00.321.607.x	1 unit
500	2064	4	5	door	00.321.408.x	00.321.608.x	1 unit
800	2064	4	5	double door	00.321.409.x	00.321.609.x	1 unit
1000	2064	4	5	double door	00.321.410.x	00.321.610.x	1 unit
1200	2064	4	5	double door	00.321.411.x	00.321.611.x	1 unit
500	772	1	2	glass door	00.321.420.x	00.321.620.x	1 unit
800	772	1	2	glass double door	00.321.421.x	00.321.621.x	1 unit
1000	772	1	2	glass double door	00.321.422.x	00.321.622.x	1 unit
1200	772	1	2	glass double door	00.321.423.x	00.321.623.x	1 unit
500	1352	2	3	glass door	00.321.424.x	00.321.624.x	1 unit
800	1352	2	3	glass double door	00.321.425.x	00.321.625.x	1 unit
1000	1352	2	3	glass double door	00.321.426.x	00.321.626.x	1 unit
1200	1352	2	3	glass double door	00.321.427.x	00.321.627.x	1 unit
500	2064	4	5	glass door	00.321.428.x	00.321.628.x	1 unit
800	2064	4	5	glass double door	00.321.429.x	00.321.629.x	1 unit
1000	2064	4	5	glass double door	00.321.430.x	00.321.630.x	1 unit
1200	2064	4	5	glass double door	00.321.431.x	00.321.631.x	1 unit







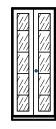
1000 x 2064 mm (Picture: 5 OH)



1200 x 2064 mm (Picture: 5 OH)




500 x 2064 mm (Picture: 5 OH)



800 x 2064 mm (Picture: 5 OH)

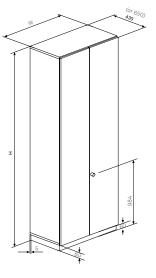


1000 x 2064 mm (Picture: 5 OH)



1200 x 2064 mm (Picture: 5 OH)

Dimensions:





Stackable cabinet with double doors 2 FH / 3 FH

- Completely bonded and doweled corpus made of melamin resin coated chipboards according to EN 14332
- Slotted, bonded back panel, 13 mm thick, as decorative rear
- Doors with metal strap hinge with softclose-automatic, opening angle 110°
- Espagnolette lock with cremone bolt and alternating cylinder (compatible with locking systems)
- Edges 2mm ABS, rounded
- Metal shelf (see order chart) RAL 9011 black, adjustable in 32 mm grid, load capacity 75 kg/qm for all compartments
- With glass double doors:
 Optional partial glass door: chipboard door with 4mm safety glass infi

Colour

Final digit of order number .1:

Fully light grey

Final digit of order number .5:

- Body RAL 7021 black grey
- · Beech décor front

· Supply schedule

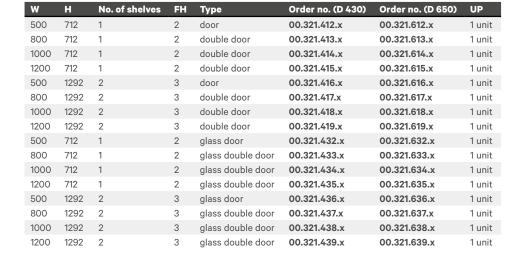
- 1 stackable cabinet with hinged door
- 1 wall standing cabinet with partially glassed doors

How supplied

Assembled

Please note

- The doors with the knob are always right hinged (RA) in standard. Left hinged doors (LA) on request.
- Please also ask for further accessories such as clothes rails.







500 x 1292 mm

800 x 1292 mm





1000 x 1292 mm

1200 x 1292 mm

H = Heigh

D = Depth

OU = Office unit (50 mm)

FH = Folder height, min. 325 mm / 12,8"

Replace "x" with the number of your color choice

LH = Left hinged RH = Right hinged

Dw = Drawers
DU = Drawer unit

Wall-standing shelf unit 2 FH / 3 FH / 5 FH

- Completely bonded and doweled corpus made of melamin resin coated chipboards according to EN 14332
- All-around, pre-assembled pedestal with metal levelling feet to compensate surface irregularities
- Slotted, bonded back panel, 13 mm thick, as decorative rear
- Edges 2mm ABS, rounded
- Metal shelf (see order chart) 9011 black, adjustable in 32 mm grid, load capacity 75 kg/qm for all compartments

Colour

Final digit of order number .1:

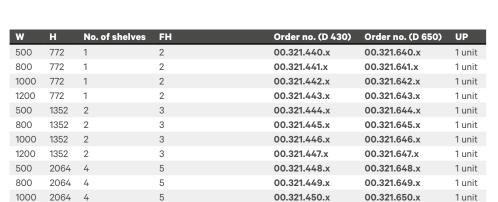
Fully light grey


Final digit of order number .5:

Body RAL 7021 black grey

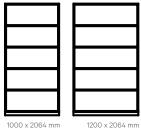
Supply schedule

- 1 wall standing shelf unit
- How supplied
 - Assembled





500 x 2064 mm



1200 x 2064 mm

Stackable shelf unit 2 FH / 3 FH

2064

1200

- Completely bonded and doweled corpus made of melamin resin coated chipboards according to EN 14332
- Slotted, bonded back panel, 13 mm thick, as decorative rear
- Edges 2mm ABS, rounded
- Metal shelf (see order chart) RAL 9011 black, adjustable in 32 mm grid, load capacity 75 kg/qm for all compartments

Colour

Final digit of order number .1:

00.321.651.x

1 unit

Fully light grey

00.321.451.x

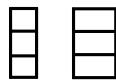
Final digit of order number .5:

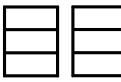
Body RAL 7021 black grey

1 stackable shelf unit

- Supply schedule
- How supplied
 - Assembled

W	Н	No. of shelves	FH	Order no. (D 430)	Order no. (D 650)	UP
500	712	1	2	00.321.452.x	00.321.652.x	1 unit
800	712	1	2	00.321.453.x	00.321.653.x	1 unit
1000	712	1	2	00.321.454.x	00.321.654.x	1 unit
1200	712	1	2	00.321.455.x	00.321.655.x	1 unit
500	1292	2	3	00.321.456.x	00.321.656.x	1 unit
800	1292	2	3	00.321.457.x	00.321.657.x	1 unit
1000	1292	2	3	00.321.458.x	00.321.658.x	1 unit
1200	1292	2	3	00.321.459.x	00.321.659.x	1 unit





1000 x 1292 mm

1200 x 1292 mm

Dimensions in mm: W= Width

H = Height D = Depth

OU = Office unit (50 mm)

FH = Folder height, min. 325 mm / 12,8' Replace "x" with the number of your

color choice

RH = Right hinged

Dw = Drawers DU = Drawer unit



Printer Cabinet

- Printer cabinet Width 1200 mm
 Depth 650 mm
 Height 750 mm
- With cable routing set D80mm at the rear side of top cover and at the bottom of side board
- Shortened shelves for cabling through cabinet
- 28mm top board with straight ABS edge on all sides

Material / finish

 Wooden main unit bonded, three layer particle board, FP/Y E1 version, directly coated, fire protection class B2 Body, handles: light grey

- Can be adjusted with 4 levelling screws, with plinth
- All cabinets can be locked with cylinder lock
- With a centre panel
- Segment bow handle, matt nickel plated

Colour

- Main unit and shelf: RAL 7035 light arev
- Top board: RAL 7035 lightgrey with black edge

Supply schedule

• 1 Printer cabinet

How supplied

Pre assembled





Printer Rack ECO

- Bonded wooden main unit
- Can be adjusted with 4 levelling screws at the bottom board
- With cable routing grommet through top board and bottom for raised floor cabling
- 28mm top board with straight ABS edge on all sides

Colour

- Main unit and shelf: RAL 7035 light grey
- Top board: RAL 7035 lightgrey with black edge

Supply schedule

• 1 Printer cabinet

W	Н	D	Order-no.	UP
600	750	630	00.320.210.1	1 unit
1200	750	630	00.320.211.1	1 unit



High Desk, Octagonal

- High desk: perfect for discussions with several people on-site
- Octagonal with storage options for folders and equipment
- Bonded main unit

Material / Finish

 Worktop, main unit and shelves - threelayer particle board, FP/Y E1 version, directly coated, fire protection class B2

• Standards

EN 438 class for coating material

• Color

 Worktop, main unit and shelves: light-grey

Supply schedule

1 standing console

How supplied

Assembled

• Note

• ESD model on request

W	н	D	Order no.	UP
1295	1150	1295	01.315.722.1	1 unit



CIC20035

Cabinet with sliding doors 2 FH / 3 FH

- Completely bonded and doweled corpus made of melamin resin coated chipboards according to EN 14332
- Cabinet with middle support wall panel
- All-around, pre-assembled pedestal with metal levelling feet to compensate surface irregularities
- Slotted, bonded back panel, 13 mm thick, as decorative rear
- Doors with smooth-running roller gears, push-cylinder lock with exchangeable cylinder (compatible with locking systems), segment bow metal handle 160 mm
- Edges 2 mm ABS, rounded
- Metal shelf (see order chart), RAL 9011black, adjustable in 32 mm grid, load capacity 75 kg/qm for all compartments

Colour

Final digit of order number .1:

Fully light grey

Final digit of order number .5:

- Body RAL 7021 black grey
- Beech décor front
- Segment bow handle, matt nickel plated

Supply schedule

• 1 wall standing cabinet with sliding door

How supplied

Assembled





1200 x 1352 mm

w	Н	No. of shelves	FH	Order no. (D 430)	Order no. (D 650)	UP
1200	772	1	2	00.321.460.x	00.321.660.x	1 unit
1200	1352	2	3	00.321.461.x	00.321.661.x	1 unit

Stackable cabinet with sliding doors 2 FH / 3 FH

- Completely bonded and doweled corpus made of melamin resin coated chipboards according to EN 14332
- Cabinet with middle support wall panel
- · Slotted, bonded back panel, 13 mm thick, as decorative rear
- Doors with smooth-running roller gears, push-cylinder lock with exchangeable cylinder (compatible with locking systems), segment bow metal handle 160mm
- Edges 2 mm ABS, rounded
- Metal shelf (see order chart), RAL 9011black, adujustable in 32 mm grid, load capacity 75 kg/qm for all compart-ments

Colour

Final digit of order number .1:

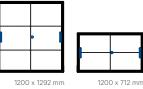
Fully light grey

Final digit of order number .5:

- Body RAL 7021 black grey
- Beech décor front
- Segment bow handle, matt nickel plated

Supply schedule

- 1 stackable cabinet with sliding door
- How supplied
 - Assembled



W	Н	No. of shelves	FH	Order no. (D 430)	Order no. (D 650)	UP
1200	712	1	2	00.321.462.x	00.321.662.x	1 unit
1200	1292	2	3	00.321.463.x	00.321.663.x	1 unit



Cabinet with tambour doors 2 FH / 3 FH

- Completely bonded and doweled corpus made of melamin resin coated chipboards according to EN 14332
- All-around, pre-assembled pedestal with metal levelling feet to compensate surface irregularities
- Slotted, bonded back panel, 13 mm thick, as decorative rear
- Shutter rollers made from smoothrunning plastic lamellas, right to left, push-cylinder lock with exchangeable cylinder (compatible with locking systems), segment bow metal handle 160 mm
- Edges 2mm ABS, rounded
- Metal shelf (see order chart), RAL 9011black, adujustable in 32 mm grid, load capacity 75 kg/qm
- Conductive version not available

Colour

Final digit of order number .1:

Fully light grey

Final digit of order number .5:

- Body RAL 7021 black grey
- Silver roller shutter
- · Segment bow handle, matt nickel plated

Supply schedule

• 1 cabinet with tambour doors

How supplied

Assembled





W	Н	No. of shelves	FH	Order no. (D 430)	Order no. (D 650)	UP
1200	772	1	2	00.321.470.x	00.321.670.x	1 unit
1200	1352	2	3	00.321.471.x	00.321.671.x	1 unit

Stackable cabinet with tambour doors 2 FH / 3 FH

- Completely bonded and doweled corpus made of melamin resin coated chipboards according to EN 14332
- · Slotted, bonded back panel, 13 mm thick, as decorative rear
- Shutter rollers made from smoothrunning plastic lamellas, right to left, push-cylinder lock with exchangeable cylinder (compatible with locking systems), segment bow metal handle 160mm
- Edges 2mm ABS, rounded
- Metal shelf (see order chart), RAL 9011black, adujustable in 32 mm grid, load capacity 75 kg/qm
- Conductive version not available

Colour

Final digit of order number .1:

Fully light grey

Final digit of order number .5:

- Body RAL 7021 black grey
- Silver roller shutter
- Segment bow handle, matt nickel plated

Supply schedule

- 1 cabinet with tambour doors
- How supplied
 - Assembled





W	Н	D	No. of shelves	FH	Order no. (D 430)	Order no. (D 650)	UP
1200	712	430	1	2	00.321.472.x	00.321.672.x	1 unit
1200	1292	430	2	3	00 321 473 v	00 321 673 v	1 unit

Dimensions in mm: W= Width

H = Height

color choice

n = reight

D = Depth

OU = Office unit (50 mm)

FH = Folder height, min. 325 mm / 12,8"

Replace x," with the number of your

LH = Left hinged

Dw = Drawers

Wall-standing cabinet with drawers 2-3-4-5-7-9 drawers

- Completely bonded and doweled corpus made of melamin resin coated chipboards according to EN 14332
- All-around, pre-assembled pedestal with metal levelling feet to compensate surface irregularities
- Slotted, bonded back panel, 13 mm thick, as decorative rear
- Edges 2 mm ABS, rounded
- Drawer cabinet version (1 SE = 32mm)
- Slides
- Soft Close full pull telescopic slides
- Load rating 650 N
- Drawer inside dimensions: 326 mm deep
- Drawer usable width = width of the cabinet: minus110 mm
- Drawers made from powder-coated sheet steel, height 91 mm, black on telescopic full pull-out slides
- Trims with segment bow metal handle
- · Numerous customer-specific variants of variable trim heights
- Top trim with cylinder lock with exchangeable cylinder
- Reciprocal pull-out locking mechanism tilt protection due to integrated counterweight

Colour

Final digit of order number .1:

Fully light grey

Final digit of order number .5:

- Body RAL 7021 black grey
- Beech décor front
- Segment bow handle, matt nickel plated

Supply schedule

• 1 wall-standing cabinet with drawers

How supplied

Assembled

Dw Drawers (1 DU = 32 mm) Order no.(D 430) Order no.(D 650) 800 772 2 11DU Top drawer / 1 x 11DU 00.321.474.x 00.321.674.x 1 unit 800 772 3 7 DU Top drawer / 1 x 7 DU / 1 x 8 DU 00.321.475.x 00.321.675.x 1 unit 800 772 4 7 DU Top drawer / 2 x 4 DU / 1 x 7 DU 00.321.476.x 00.321.676.x 1 unit 800 772 4 7 DU Top drawer / 3 x 5 DU 00.321.477.x 00.321.677.x 1 unit 4 800 1352 7 DU Top drawer / 3 x 11 DU 00.321.478.x 00.321.678.x 1 unit 7 DU Top drawer / 3 x 8 DU / 1 x 9 DU 00.321.479.x 00.321.679.x 800 1352 5 1 unit 7 DU Top drawer / 3 x 4 DU / 2 x 6 800 1352 7 00.321.480.x 00.321.680.x 1 unit DU / 1 x 9 DU 800 1352 9 7 DU Top drawer / 7 x 4 DU / 1 x 5 DU 00.321.481.x 00.321.681.x 1 unit 1000 772 2 11 DU Top drawer / 1 x 11 DU 00.321.482.x 00.321.682.x 1 unit 1000 772 3 7 DU Top drawer / 1 x 7 DU / 1 x 8 DU 00.321.483.x 00.321.683.x 1 unit 7 SDU Top drawer / 2 x 4 DU / 1 x 7 00.321.484.x 00.321.684.x 1000 772 4 1 unit 4 1000 772 7 DU Top drawer / 3 x 5 DU 00.321.485.x 00.321.685.x 1 unit 1000 1352 4 00.321.486.x 00.321.686.x 7 DU Top drawer / 3 x 11 DU 1 unit 1000 1352 5 7 DU Top drawer / 3 x 8 DU / 1 x 9 DU 00.321.487.x 00.321.687.x 1 unit 7 DU Top drawer / 3 x 4 DU / 2 x 6 1000 1352 7 00.321.488.x 00.321.688.x 1 unit DU / 1 x 9 DU 1000 1352 9 7 DU Top drawer / 7 x 4 DU / 1 x 5 DU 00.321.489.x 00.321.689.x 1 unit 2 1200 772 11 DU Top drawer / 1 x 11 DU 00.321.490.x 00.321.690.x 1 unit 7 DU Top drawer / 1 x 7 DU / 1 x 8 DU 00.321.491.x 00.321.691.x 1200 772 3 1 unit 1200 772 4 7 DU Top drawer / 2 x 4 DU / 1 x 7 DU 00.321.492.x 00.321.692.x 1 unit 1200 772 4 7 DU Top drawer / 3 x 5 DU 00.321.493.x 00.321.693.x 1 unit 1200 1352 4 7 DU Top drawer / 3 x 11 DU 00.321.494.x 00.321.694.x 1 unit 7 DU Top drawer / 3 x 8 DU / 1 x 9 DU 1200 1352 00.321.495.x 00.321.695.x 1 unit 7 DU Top drawer / 3 x 4 DU / 2 x 6 1200 1352 7 00.321.496.x 00.321.696.x 1 unit DU / 1 x 9 DU 1200 1352 9 7 DU Top drawer / 7 x 4 DU / 1 x 5 DU 00.321.497.x 00.321.697.x 1 unit

22 SE







800 x 772 mm





800 x 772 mm 800 x 772 mm









800 x 1352 mm



Suspension frame cabinet 2/3 drawers

- Completely bonded and doweled corpus made of melamin resin coated chipboards according to EN 14332
- All-around, pre-assembled pedestal with $\ \, \text{metal levelling feet to compensate} \\$ surface irregularities
- Slotted, bonded back panel, 13 mm thick, as decorative rear
- Edges 2mm ABS, rounded
- Suspension frame from powder-coated sheet-steel, black, on telescopic slides, load rating 650 N
- With soft-close automatic
- Trims with segment bow metal handle 160 mm
- Top trim with cylinder lock with exchangeable cylinder
- Reciprocal pull-out locking mechanism tilt protection due to integrated counterweight

Colour

Final digit of order number .1:

Fully light grey

Final digit of order number .5:

- Body RAL 7021 black grey
- Beech décor front
- Segment bow handle, matt nickel plated

How supplied

Assembled







W	Н	No. of drawers	Order no. (D 430)	Order no. (D 650)	UP
800	772	2	00.321.498.x	00.321.698.x	1 unit
800	1352	3	00.321.499.x	00.321.699.x	1 unit

Safe-deposit cabinet with 8 compartments

- Completely bonded and doweled corpus made of melamin resin coated chipboards according to EN 14332
- All-around, pre-assembled pedestal with metal levelling feet to compensate surface irregularities
- Slotted, bonded back panel, 13 mm thick, as decorative rear
- 8 doors (4 left hinged, 4 right hinged)
- Doors with metal strap hinge with softclose-automatic, opening angle 110°
- · Flush lock with changeable locking cylinder
- Edges 2 mm ABS, rounded
- Middle support wall panel and fixed installed shelves (Chipboard shelf volume-conductive in ESD version)

Final digit of order number .1:

Fully light grey

Final digit of order number .5:

- Body RAL 7021 black grey
- Beech décor front

Supply schedule

- 1 Safe-deposit cabinet with individually locking doors.
- How supplied
 - Assembled

••	
•	
•	
•	

1200 x 2064 mm

W	Н	D	Order-no.	UP
1200	2064	430	00.321.500.x	1 unit

Dimensions in mm: W= Width

H = Height D = Depth

OU = Office unit (50 mm)
FH = Folder height, min. 325 mm / 12,8"
Replace "x" with the number of your

color choice

LH = Left hinged RH = Right hinged

Dw = Drawers DU = Drawer unit

CONTRACT FURNITURE

